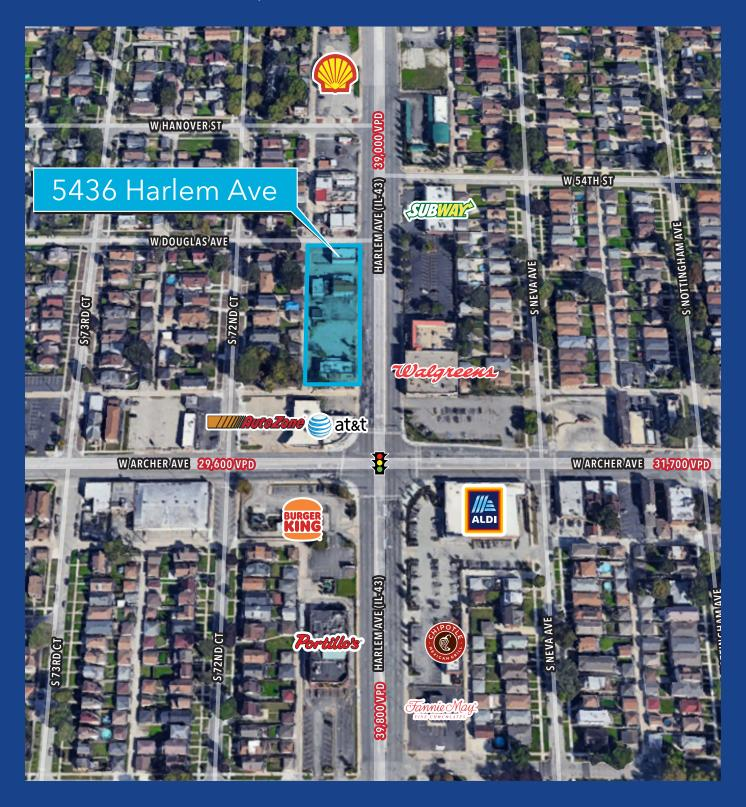

# NWQ of Archer and Harlem

5436 IL-43 // SUMMIT, IL 60501







## SITE HIGHLIGHTS

- + Prime ±0.825-acre land development site at the NWQ of Archer Avenue and Harlem Avenue (IL-43)
- + Flexible opportunities available for ground lease, build-to-suit, or multi-tenant building
- + Multiple proposed site plans to accommodate a range of uses

- + High-traffic intersection offers excellent visibility on Archer Avenue (31,700 VPD) and Harlem Avenue (39,800 VPD)
- + Surrounded by major retailers including AutoZone, Walgreens, Aldi, and Chipotle
- + Convenient access just minutes from I-55

312.275.3137 doug.renner@baumrealty.com

#### **Mark Fredericks**

#### AREA RETAILERS

















### **LOCAL TRANSPORT & ATTRACTIONS**



I-55 ENTRANCE / EXIT RAMPS .5 miles



MIDWAY INTERNATIONAL AIRPORT 4 miles



SUMMIT METRA STATION .7 miles



CTA ORANGE LINE 4 miles



2 miles



DOWNTOWN CHICAGO 12 miles **DEMOGRAPHICS** 

2024 TOTAL POPULATION 120,299

2024 TOTAL DAYTIME POPULATION 103,474

2024 TOTAL HOUSEHOLDS

43,839

2024 AVERAGE HOUSEHOLD INCOME \$104,686

## **PROPOSED SITE PLANS**

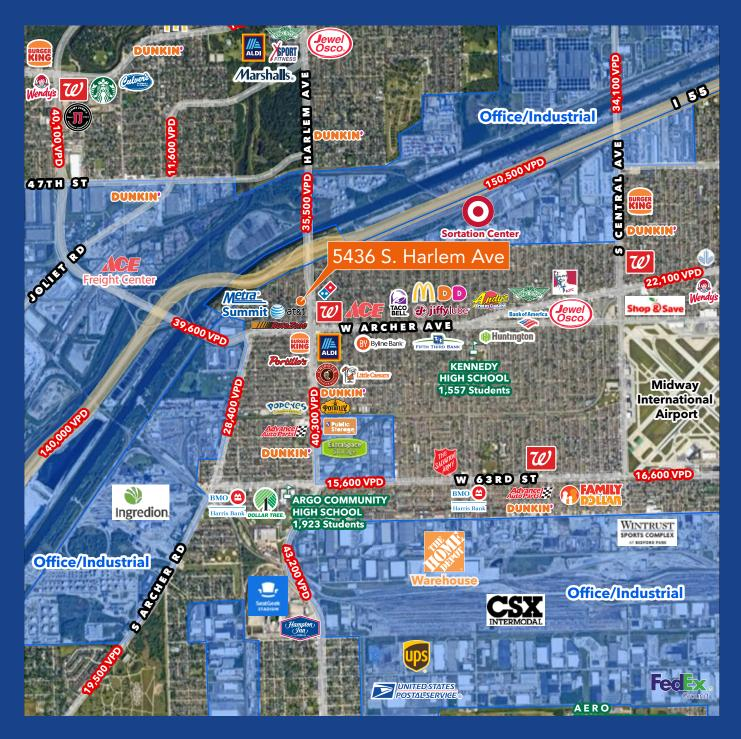






## **NWQ of Archer and Harlem**

5436 IL-43 // SUMMIT, IL 60501



FOR MORE INFORMATION CONTACT:

**Doug Renner** 312.275.3137 doug.renner@baumrealty.com Mark Fredericks 312.275.3209 mark@baumrealty.com



© 2021 All information supplied is from sources deemed reliable and is furnished subject to errors, omissions, modifications, removal of the listing from sale or lease, and to any listing conditions, including the rates and manner of payment of commissions for particular offerings, the terms of which are available to principals or duly licensed brokers. This information may include estimates and projections with respect to future events, and these future events may or may not actually occur. Such estimates and projections relicent various assumptions concerning anticipated results. While we believe these assumptions are reasonable, there can be no assurance that any of these estimates and projections will prove to have been correct. Therefore, actual results may vary materially from these forward-thinking estimates and projections. Any square footage dimensions set forth are approximate.